





NEW

# Feeding systems for handheld tools

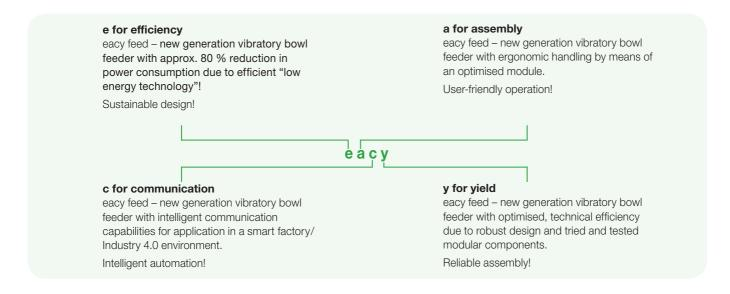
Efficient and intelligent feeding with eacy feed, the new generation vibratory bowl feeder.

- Approx. 80 % energy savings
- Efficiency and worldwide application one design for all markets

Our feeding systems consist of modules that are adapted to each other: one feeder with integrated controller, a handheld screwdriver or press-insertion devices and all other add-on components that fit the customer's application.

This proven system with an extreme high feed rate, allows a rational and process-optimized assembly.





#### Efficient and intelligent feeding

The innovative feeder eacy feed provides ideal specifications for the sustainable production of tomorrow: With its approx. 80 % power saving accomplishment the eacy feed is extremely energy efficient. For manual assembly applications, eacy feed offers flexible and efficient solutions along with top quality DEPRAG screwdrivers.

## **APPROX. 80 % ENERGY SAVINGS**

- the revolutionary controller and the new drive allow for the extraordinary energy efficiency of eacy feed
- a significant reduction in power consumption is attained due to the 24 V oscillating magnets, thereby realising energy savings of around 80 %



#### **USER FRIENDLY**

eacy feed guarantees optimal assembly conditions with ergonomic and comfortable operation. The controller PFC100 enables customised settings without mechanical alterations.

- clear and easy operation via controller
- option of frequency and amplitude regulation via controller
- works to the individual working rhythm of the operator, with storage of up to 10 separate data sets

#### Efficiency and worldwide application

We have developed an innovative feeder in eacy feed which is distinguished by its energy efficiency and countless application possibilities. The 24 V technology of the drive enables worldwide application. All you need is a universal power supply. Country specific variations are a thing of the past. Thanks to the 24 V technology, eacy feed ensures reliable running even in areas with poor network availability.

# LOW CONSUMPTION AND TOP FLEXIBILITY

- revolutionary controller enables around 80 % less power consumption
- new controller and vibratory drive based on 24 V/DC voltage
- universal power unit (115 V 230 V)
- independent from the local alternating current frequency
- one design for all markets

# PERFECT VIBRATION INTENSITY

For monitoring and regulation of the vibration intensity an acceleration sensor is mounted on the vibratory drive.

- ensures stable output, independent from fill-level
- no need for readjustments
- supports ideal vibration behaviour and minimises material wear
- simplified reloading procedure
- accommodates all bowl sizes





Controller PFC100

#### SIMPLER FOR THE FITTER AND OPERATOR

If several operators are using the same feeder at the same time, the efficiency of the process can often be compromised by the varying working speeds of each individual. DEPRAG feeders cleverly adapt to the individual working speeds of each operator. Once entered via the simple display, the specific operating parameters of each person are saved (storage of up to ten data sets) and can be recalled when there is a shift change. No one feels held back and no one feels overstretched.

#### PRECISION AND TIMING

The fill volume influences the feed rate in standard vibratory spiral feeders. If the feed bowl is full, the system works at a slower rate and if it is emptier the rate speeds up. As with the previous generation, the eacy feed is also fitted with a measurement transducer which records the oscillation amplitude in the feed bowl. This thereby adaptively regulates the feeder depending on the fill volume – ensuring reliability as the screws are continuously in readiness for processing.

The feed rate is adjustable using twelve different waveforms. The amplitude or frequency can be set in an instant. Individual settings can be used for example, to optimise the feed volume or reduce the noise level of the feeder. The adjustments can be carried out quickly and without mechanical intervention. When using eacy feed the required settings can simply be selected on the relevant controller.

#### FEEDERS FOR HANDHELD TOOLS



DEPRAG feeders with a vibratory drive are particularly suitable for screws from < M1 to M8.

Shaft lengths of 5 mm to 50 mm can be processed.

For counter-sunk head screws especially, vibratory bowl feeders are a functional solution. The high output of DEPRAG vibratory bowl feeders distinguishes them from other feeding

#### Size:

0.15 I Feed volume	Page 7
0.75 I Feed volume	Page 7
1.20   Feed volume	Page 7
2.50 I Feed volume	Page 7

#### Sword feeder



Sword feeders or segment feeders are used when components are particularly sensitive and a more gentle feeding environment is required. They are also extremely guiet. Our sword feeders can be used for screw sizes M2 to M6. They are ideal for screws up to 25 mm in length.

Balls with a diameter of 1 to 12 mm can also be fed.

#### Size:

0.15 | Feed volume Page 8 1.50 I Feed volume Page 8

## Pick-and-Place feeding system



If feeding via a hose system is not possible e.g. if the screw has a non favourable ratio in relation to the head diameter vs overall length, then we offer special solu-tions such as a pick-and-place procedure with vacuum pick or gripper pick devices.

#### **Customised solution**

Please contact our sales representatives.

## Screw presenter



Screw presenters are mainly used for applications where an automatic screwfeeding machine is not cost-effective due to low volume. A screw presenter can process screws with thread-sizes from M1 to M5 and a shaft-length of up to 25-mm. Even screws that cannot be fed through a feedhose, due to unfavorable dimensions, can be processed with a screw presenter.

→ Catalog D3840E

## Screwdrivers for the feeding system



Our feeders can be used in combination with almost any elec- Information tric or pneumatic screwdriver of the MICROMAT/MINIMAT range. Additionally we also offer screwdrivers with ESD compliance.

Page 11

## **Press-insertion device** for the feeding system



Our handheld press-insertion tools are combined with the suitable feeder. Our press-insertion systems are an adaptive solution for different applications.

Some of the connection-elements, such as rivets, pins, sleeves and balls can be processed with this system both process reliable and efficient.

Information

D3821E

## DEPRAG FEED MODULE

The DEPRAG Feed Module (DFM) enables screw assemblies on screw positions which are difficult to access (e.g. round housing forms), by using vacuum assistance.

Information and technical data

Page 9



The DEPRAG Concept for Technical Cleanliness - specifically designed components.

Information and technical data

Page 10



## STRUCTURE OF A DEPRAG FEEDING SYSTEM

DEPRAG feeding systems consist of the feed bowl unit, screw separator, an air connection and air maintenance unit, a mains power switch and electronic controller, 2 m standard length hose set, the mouthpiece guide and the mouthpiece as well as an appropriate screwdriver receiver (adapter) and a sound enclosure cover.



If feeding with a hose system is not possible, we offer special solutions, such as the pick-and-place procedure

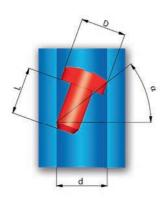


Defined pick position with integrated screw pick control option



## STEP 1: Feeding criteria

Basically all "shaft-heavy" screws with a head which fulfils the following criteria are suitable for processing with our feed systems:



Feeding criteria: a > 30°

d ~ D + 0.5 mm

Approximate formula: L > D + 2 mm

- d = Internal diameter feed hose
- D = Screw head diameter L = Screw shaft length

## STEP 2: Screw quality

For reliable feeding machines a DIN quality standard (allowable 3% bad parts) is not always sufficient.

Higher levels of screw/fastener quality improve the feeder's reliability.

The goal should be a quality grade of 10 ppm ("parts per million"). I.e. in every 100,000 screws there can be 1 bad part.

#### STEP 3:

Which feeding principle is best suited to your application?

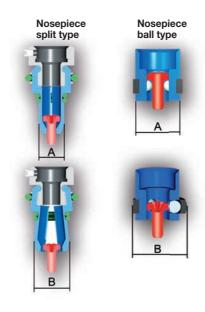
A vibratory spiral bowl is particularly suited to screws with awkward dimensions or those with special feed rate requirements.

The sword feeder is applied when extremely gentle handling of the parts is required or when very low noise level is a must.

If feeding with a hose system is not possible we also offer pick-and-place procedure.

## STEP 4: Determing the screw receiver

At the end of the mouthpiece there is a nosepiece ball type (1 or 2 rows) or a nosepiece split type, mounted to receive and position the screw.



- D = Head diameter
- d = Shaft diameter
- n = Space required to open

A = D + 2.5 mm B = A + D - d B = 3D - 2d + 5 mm

 $n = A \times B$ 

n = ø B

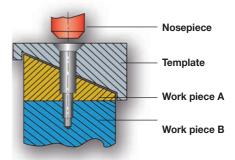
#### TEP 5:

Space available on the component

For effective use of the handheld screw feeders the space available around the screw head on the assembled components is very important.

There is a certain space requirement for the nosepiece split type and ball type.

An even surface simplifies the positioning and handling of the tool. Slanted surfaces with small diameter recessed screw-holes can only be accessed with templates which are available as optional equipment.



#### STEP 6: Single or multiple feeding / screwdrivers?

Using a dual spiral vibratory bowl (type 1522 and 1622) one feeding machine can supply two separate screw outlet positions/screwdrivers. Compared to the investment of two single feeding machines, investment in a twin device saves approximately 25 %.

#### STEP 7: Specification

For the correct specification of your screw feeding machine the following data is required:

- Voltage / frequency
- Choice of screwdriver model (torque and speed)
- Screw dimension and screw type (if available – DIN no.)
- Torque (if known)
- Details dimensions of assembly components
- Hose length (if over the standard length of 2 m).

To process your order we require sample screws (approx. 1 feed bowl volume) and if possible some samples of the part to be assembled.

## **TECHNICAL DATA VIBRATORY BOWL FEEDERS**







Nuts



Material to be fed		Screws or nuts						
		Series 5		eacy feed 💝				
Standard version	Туре	1511-ES/0.15	1522-ES/0.15	11011-0.75	11022-0.75	11011-1.2	11011-2.5	11022-2.5
Transport Principle		Vibratory Bowl Feeders *)						
Amount of connectable driv	vers	1	2	1	2	1	1	2
Feed rate	Parts/min	45	2 x 45	45	2 x 45	25	30	2 x 30
Filling capacity	liter/gal.	0.15 / 0.04	0.15 / 0.04	0.75 / 0.2	0.75 / 0.2	1.2 / 0.32	2.5 / 0.66	2.5 / 0.66
Voltage	V/Hz	230/50	, 115/60	24 Volt DC				
Power consumption	VA	30	30	max. 50			max. 150	
Air pressure requirement	bar/PSI	6.3	/ 90			6 / 85.2		
Air connection size	mm/in.	10 / <sup>3</sup> /8	10 / <sup>3</sup> /8	10 / <sup>3</sup> /8	10 / <sup>3</sup> /8	10 / <sup>3</sup> /8	10 / <sup>3</sup> /8	10 / <sup>3</sup> /8
Dimensions W x D x H	mm in.	300 x 310 x 240 11 <sup>3</sup> / <sub>16</sub> x 12 <sup>7</sup> / <sub>32</sub> x 9 <sup>7</sup> / <sub>16</sub>		360 x 414 x 368 14 <sup>3</sup> /16 x 16 <sup>5</sup> /16 x 14				
Weight	kg/lbs	15/33	16/35	appr. 32/71	appr. 34/75	appr. 40/88	appi	r. 60/132
Feedhose length standard	m/ft.	2 / 6.6	2 / 6.6	4 / 13.2	4 / 13.2	4 / 13.2	4 / 13.2	4 / 13.2
Feedhose length max.	m/ft.	5 / 16.4	5 / 16.4	8 / 26.4	8 / 26.4	8 / 26.4	8 / 26.4	8 / 26.4
Technical details on screv	NS:							
Max. head diameter	mm/in.	5 / <sup>13</sup> /64	4 / 5/32	12 / 15/32	8 / 5/16	12 / <sup>15</sup> /32	16 / <sup>5</sup> /8	14 / 35/64
Max. shaft length	mm/in.	8 / <sup>5</sup> /16	8 / 5/16	35 / 1 <sup>3</sup> /8	25 / <sup>63</sup> / <sub>64</sub>	50 / 1 <sup>31</sup> /32	60 / 2 <sup>23</sup> /64	60 / 2 <sup>23</sup> /64
Range of shaft diameter	mm/in.	1-2.5 / 0.04-0.1	1-2.5 / 0.04-0.1	1.5-7/0.06-0.27	1.5-7/0.06-0.27	3-7 / 0.12-0.28	4-8 / 0.16-0.31	4-8 / 0.16-0.3
Technical details on nuts:								
max. AF	mm/in.	4 / <sup>5</sup> /32	3 / 0.12	10 / <sup>3</sup> /8	8 / 5/16	11 / 0.43	13 / 0.5	13 / 0.5
max. height	mm/in.	3 / 0.12	2 / 0.08	5 / 13/64	4 / 5/32	6 / 0.23	8 / 5/16	8 / 5/16
Included in delivery:				Power unit 105535A		Power unit 2041061		
Required accessories:		-	-	Power cable 812587 (EU)		Power cable 812587 (EU)		
				or Power cable 812295 (US)		or Power cable 812295 (US)		
Optional accessories:								
Stand			-	994	1449	994449	9	99309
- - ill level indicator		414965A		414965A	414965D			
Retaining plate		-		9198574 9198573 -			-	
More optional accessorie	es:	Hopper (see brochure D3850E)						
		Special mouthpiece for critical screw head diameter to length relation						
			Part template for positioning					

\*) with plastic vibratory bowl



A connecting cable is required to connect external controller with feeder. Part number will be assigned in case of an order.

Every feeding system contains all required attachments for the screwdriver such as mouthpiece guide, mouthpiece, locking sleeve and bits. Various specialised versions are available depending on application and the screwdriver in use.

## **TECHNICAL DATA SWORD FEEDER**



1811-1.5-x

Material to be fed		Screws		
Sword Feeder	Туре	1811-0.15-x*)	1811-1.5-x*)	
Amount of connectable drivers		1	1	
Feed rate	Parts/min	30	30	
Filling capacity	liter/gal.	0.15 / 0.04	1.5 / 0.4	
Voltage	V/Hz	230/50, 115/60	230/50, 115/60	
Power consumption	VA	20	20	
Air pressure requirement	bar/PSI	6.3 / 90	6.3 / 90	
Air connection size	mm/in.	10 / <sup>3</sup> /8	10 / <sup>3</sup> /8	
Dimensions W x D x H	mm	320 x 255 x 260	250 x 550 x 500	
	in.	12 <sup>19</sup> /32 x 10 <sup>3</sup> /64 x 10 <sup>15</sup> /64	9 <sup>27</sup> /32 x 21 <sup>21</sup> /32 x 19 <sup>11</sup> / <sub>16</sub>	
Weight	kg/lbs	12 / 26.4	35 / 77	
Feedhose length standard	m/ft.	2 / 6.6	2 / 6.6	
Feedhose length max	m/ft.	5 / 16.4	5 / 16.4	
Technical details on screws:				
Max. head diameter	mm/in.	5 / <sup>13</sup> /64	12 / <sup>15</sup> /32	
Max. shaft length	mm/in.	8 / <sup>5</sup> /16	25 <sup>63</sup> /64	
Range of shaft diameter	mm/in.	1-2.5 / 0.04-0.1	2 - 6.3 / 0.08 - 0.25	

<sup>\*)</sup> x = Voltage Supply (1: 230 V / 50 Hz, 2: 115 V / 60 Hz)





Optional	Hopper (see brochure D3850E)	
accessories:	RFID Identbox	Part no. 385505A
	RFID TAG (Keyring)	Part no. 201829
	Connection cable for	
	feeding machine type 18 RFID (length 2m/4m/6m)	Part no. 385514A/B/C
	Additional function controls (screw presence control, inl	et control, fill level height)



A connecting cable is required to connect external controller with feeder. Part number will be assigned in case of an order. Every feeding system contains all required attachments for the screwdriver such as mouthpiece guide, mouthpiece, locking sleeve and bits. Various specialised versions are available depending on application and the screwdriver in use.

## **SPECIAL SOLUTIONS**

Please contact our sales representatives if you As well as our standard solutions de-scribed in to your application in this description of our and application specific solutions. standard solutions.

cannot find a screwdriving technique suitable this brochure we also offer customer specific

#### **Advantages:**

- easy to operate
- applies constant pressure
- for hand guided nut assembly
- allows upgrade option for existing manual work-stations
- effortless bit exchange
- cycle time optimized

The DEPRAG Feed Module (DFM) enables screw assemblies on screw positions which are difficult to access (e.g. round housing forms), by using vacuum assistance.

Screws or nuts can be positioned mechanically and set-in-place by using vacuum suction. The operator can therefore access even hard-to-reach screw positions with-out any problems. Independent from the operator, the integrated stroke-mechanics uses cylinders to control the precise pressure required for the positioning element.

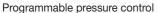
#### The best solution

- for recessed screw positions
- for nut assemblies
- for pressure control (prevent damage to parts)

Optionally available: rotating hand grip for components which require differing jaw-openings of the nosepiece.

LED status display (red/green) on the hand grip: Direct status feedback in the operator's line of sight.

Clamping cartridge for all DEPRAG stands and portals ensures ease of operation without annoying pressure reaction force.



For screwdriving tasks with differing pressure requirements during a single assembly task.

The DEPRAG Feed Module can be combined with an EC-Servo-, EC- or pneumatic screwdriver with mechanical shut-off clutch, a DEPRAG feeding system, linear stand, position control stand, linear portal and position control gantry.

## Technical data

Version 1	1 stroke, screw assembly via nosepiece, stroke 60 mm, max. vertical pressure 120 N
Version 2	2 strokes, vacuum-supported screw/nut assembly, stroke 60 mm, max. vertical pressure 120 N
Options:	Stroke extension 20 mm or 40 mm per version  DFM with pressure control  Fixed intermediate piece with LED display and additional button for program selection
	Rotatable intermediate piece with LED display and additional button for program selection (the rotatable joint enables nosepieces to be adjusted according to component geometry)



for pressure control



for nut assemblies



for recessed screw positions



## **CLEAN FEED - THE DEPRAG CONCEPT FOR TECHNICAL CLEANLINESS**

#### **AVOID ABRASION**



Low abrasion, component friendly feeding of connection elements with a DEPRAG sword feeder.

Dirt particles can cause damage to products or product related systems.

Therefore: avoid abrasion, reduce abrasion or target and remove abrasion! These are the essential requirements for screw assembly in cleanrooms to ensure a high quality result for the assembled components. The DEPRAG CleanFeed concept provides an all-encompass-ing solution.

#### Your Advantage:

Integrated concept for Technical Cleanliness!

The complete program of all required components from a single source.

#### **Function:**

The component is stopped at position 1 and particulates on the auto fed part (e.g. screw) are extracted via vacuum. The particulates are collected by an exchangeable filter element (which is visible through a viewing pane). In position 2 the cleaned component is presented either to the auto assembly module tooling (Inline Variant) or to a pick position (Pick&Place Variant).

Application of the following equipment can help to produce the optimal results:

- Pre-cleaned assembly components (e.g. Arnold Cleancon® screws) fewer particulates due to an additional cleaning process
- DEPRAG HSF Sword Feeder vibration free part feeding and therefore less particle generation
- DEPRAG Particle Killer debris in the autofeed process is reduced selectively
- DEPRAG SFM-V vacuum screwdriving module debris created during the assembly process is extracted usin vacuum sources

#### **REDUCE ABRASION**



#### **REMOVE ABRASION**



Vacuum suction

Technical data		Inline Variant	Pick&Place Variant	
Required control components		Pneumatic Valve/Vacuum Generator	Pneumatic Valve/Vacuum Generator	
Connections		24VDC PNP	24VDC PNP	
Dimensions (LxWxH)	mm	170 x 30 x 120 (without hoses)	540 (due to 160 mm load stroke) x 50 x 125 (without hoses)	
			Pick to light	

#### MINIMAT-EC-SERVO-SCREWDRIVER with highest processing control

electronically controlled screwdriver with brushless direct-current motor and integrated sensor technology for torque and angle; cabled power supply - the stationary screwdriver in combination with components (e.g. handle) is suitable for the manual use

→ brochure D3161E

#### MINIMAT-EC-SCREWDRIVER with processing control

electronically controlled screwdriver with brushless direct-current motor, torque measurement based on a highly accurate measurement of the motor current; cabled power supply

→ brochure D3490E

## **ELECTRIC SCREWDRIVER with mechanical shut-off clutch**

drive with brushless direct-current motor, shut-off via mechanical shut-off clutch

→ brochure D3480E

#### MICROMAT-Z/MINIMAT-Z - PNEUMATIC SCREWDRIVER

shut-off via highly accurate mechanical shut-off clutch

→ brochure D3420E and D3430E

## **ERGOMAT-Z -the pneumatic AUTO STROKE SCREWDRIVER**

## MICROMAT-FZ/MINIMAT-FZ - PNEUMATIC SCREWDRIVER

WITH MULTI FUNCTION CONTROL

handheld screwdrivers in connection with a function controller and the pneumatic control;  $\rightarrow$  a complete solution for the process reliability of manual assemblies.

→ brochure D3440E

→ page 11

## SENSOMAT-Z - PNEUMATIC HANDHELD SCREWDRIVER

with a mechanical clutch-function

→ brochure D3460E

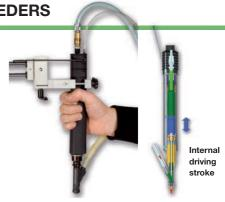
## **ERGOMAT-Z – THE AUTO STROKE SCREWDRIVER FOR FEEDERS**

When using feeders with hand-screwdrivers, it is necessary for the bit to retract, so that a new screw can fall into the feed-channel.

With the ERGOMAT-Z driver, this stroke is performed automatically within the driver.

The two components, clutch bearing and mouthpiece guide, are already integrated in the screwdriver housing. The stroke of the driver is activated by the feeder immediately after the screw is fed. The driver with the bit is positioned immediately above the screw head. When the screwdriver starts the screw cannot be pushed back into the mouth-piece. Because of the integrated stroke, the hand can guide the driver much closer to the screw hole.

Both features simplify the positioning process and ease handling. Additionally, the ERGOMAT-Z driver has all the advantages of the MINIMAT screwdriver series.



**ERGOMAT-Z** 

Bit drives precisely down behind the screw head

## **Technical data ERGOMAT-Z**

Screwdriver model		Motor Size 1			
Screwdriver right rotation, right she Push-to-start	<b>ut-off Type</b> Part no.	<b>347V-218</b> 406859A	<b>347V-318</b> 406859B	<b>347V-518</b> 406859C	<b>347V-718</b> 406859G
Torque min.	Nm/in.lbs	0.3 / 2.7	0.3 / 2.7	0.2 / 1.8	0.2 / 1.8
Torque max.	Nm/in.lbs	1 / 8.85	1.4 / 12.4	2 / 17.7	2.5 / 22.1
Speed, idling	rpm	1900	1300	900	640
Air consumption	m³/min/cfm	0.23 / 8	0.23 / 8	0.23 / 8	0.23 / 8
Main body dia.	mm/in.	32/38 - 11/4 / 11/2	32/38 - 11/4 / 11/2	32/38 - 11/4 / 11/2	32/38 - 11/4 / 11/2
Length	mm/in.	250 / 9 <sup>27</sup> /32	250 / 9 <sup>27</sup> / <sub>32</sub>	250 / 9 <sup>27</sup> /32	250 / 9 <sup>27</sup> /32
Weight	kg/lbs	0.8 / 1.8	0.8 / 1.8	0.8 / 1.8	0.8 / 1.8
Noise level	dB(A)	63	63	63	66
Air hose dia.	mm/in.	6 / 1/4	6 / 1/4	6 / 1/4	6 / 1/4
Drive hex. female DIN ISO 1173		1/4"	1/4"	1/4"	1/4"
Quick change chuck, mounted		yes	yes	yes	yes
For screwfeeding: Max. head diame	eter mm/in.	8 / <sup>5</sup> /16	8 / 5/16	8 / 5/16	8 / 5/16

Performance data relate to an air pressure of 6.3 bar (90 PSI)

Included in delivery:	Set of coupler and connector plug $\cdot$ Set of torque adjustment tools $\cdot$ Set of clutch springs		
Optional Equipment:	Clamping flange with pistol grip part no. 405545A		

(for conversion to use as pistol grip screwdriver)



